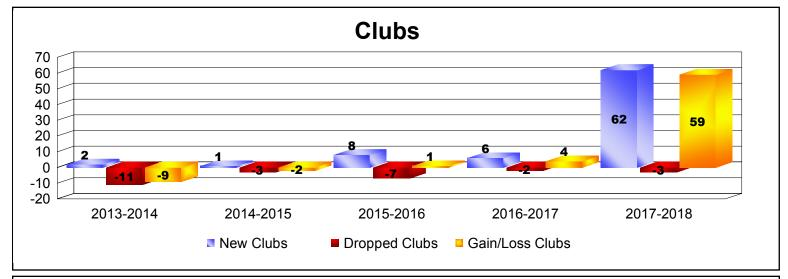
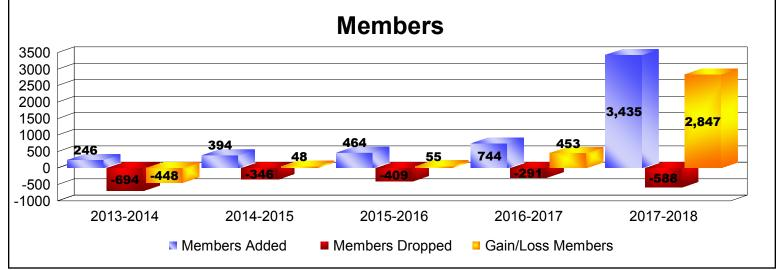
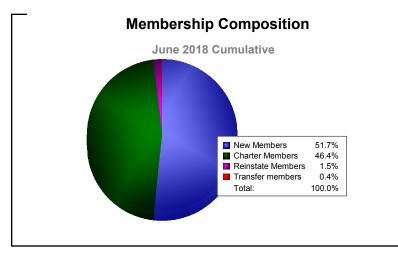
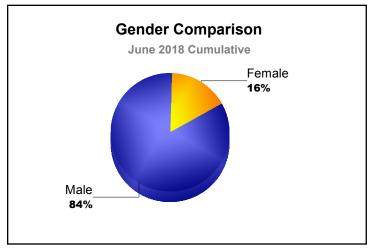
District 305 N1 As of June 2018 Cumulative

Year	New Clubs	Dropped Clubs	Gain/ Loss Clubs	New Members	Charter Members	Reinstate Members	Transfer Members	Total Member Added	Total Members Dropped	Gain/ Loss Members
2013-2014	2	-11	-9	143	79	24	0	246	-694	-448
2014-2015	1	-3	-2	300	33	47	14	394	-346	48
2015-2016	8	-7	1	252	185	15	12	464	-409	55
2016-2017	6	-2	4	556	148	18	22	744	-291	453
2017-2018	62	-3	59	1776	1594	52	13	3435	-588	2847
Average	16	-5	11	605	408	31	12	1057	-466	591









MBR0065 Page 1 of 1 8/27/2018 9:23:11AM